

BLACHOTRAPEZ Sp. z o.o. 34-700 Rabka-Zdrój ul. Kilińskiego 49a, **Poland** tel: 00 48 18 26 85 200

BLACHOTRAPEZ

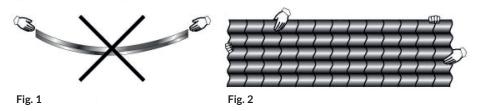
BLACHOTRAPEZ Sp. z o.o. 34-700 Rabka-Zdrój ul. Kilińskiego 49a, **Poland** tel: 00 48 18 26 85 200

INSTRUCTION MANUAL ON TRANSPORT AND STORAGE OF SHEET METAL PLATES

Recommendations concerning transport and storage of galvanised products, Zinkomag, aluzinc and products with organic coatings.

TRANSPORT AND STORAGE

1. Special care should be taken when moving sheet metals. Sheets should be grasped in the place of ribbing. Moving the sheets on each other or on the surface may cause damage to the paint coating.



- 2. If it is necessary to store the Product (max 3 months), it is imperative to immediately remove the protective film. Storage of the Product with the protective film or its exposure to sunlight shall result in permanent damage to the paint coating. In addition, long-term storage of the Product with the protective film may cause difficulties in removing the film and leave permanent adhesive residues.
- 3. The Product should be stored in a dry place at a constant temperature, protecting it against excessive moisture and changes in air temperature. Failure to do so may result in white spots (zinc-coated sheet metals, Zinkomag) or black spots (alu-zinc-coated sheet metals) and damage to the paint coating (paint-coated sheets). Therefore, the Product should be stored in dry and ventilated rooms, away from aggressive materials, without exposing the sheets to direct sunlight and water (sheet metal wet storage stain may occur).
- 4. Separate the sheets from the storage surface by observing a min. 30 cm expansion gap.
- 5. Separate each sheet with thin spacers or place in the standing position, e.g. against the wall.
- 6. If short-term storage of the Product in the open space is required (e.g. for the duration of installation works), position the sheets at an angle (in the direction of profiling) to allow free moisture drainage from the surface. Ensure airiness of the sheets.
- 7. Ensure that the entire surface of sheets is dry during storage.
- 8. Any warranty claims on damages to the sheet metal surface resulting from wet storage stain and mechanical damage shall be rejected.

CUTTING THE SHEET METAL

When cutting sheet metals, do not use tools, such as angle grinders, that cause the thermal effect (sudden rise in temperature). This results in damage of the organic and metalic coating and consequently gives rise to corrosion. Hot chips discarded from the disc fall on the sheet metal and, by melting into the paint, cause corrosion centres, thus it is not recommended to use abrasive equipment near the Product storage area. Tools suitable for this purpose include shears or metal cutter. Ensure that the equipment used for installation is in good condition and does not cause any damage to the material. Recommended length of the sheets of Blachotrapez Products should be used in accordance with the relevant Product Data Sheet available on www.blachotrapez.eu. Sheets longer than those recommended in the Product Data Sheet increase the risk of mechanical damage during transport, processing and installation. Sheets that are too long may be subject to deformation. It is related to the production technology and the material's expansion due to variations in temperature.



INSTRUCTION MANUAL ON MAINTENANCE OF SHEET METAL PLATES

MAINTENANCE

- 1. The paint coating, depending on the type of material, change under the exposure to climatic conditions within a given category of classification of environments, in accordance with the applicable EN ISO 12944-2 standard. In order to maintain the paint coating in the best condition, it is necessary to systematically wash the sheet metal and carry out its maintenance, and separate the Product from corrosive materials or heavy contamination throughout the warranty period.
- 2. The colour shades may age under exposure to external conditions.
- 3. Deterioration of the appearance and quality of the sheet metal may result from the exposure of the Product to extreme or severe environmental conditions, such as high UV levels, direct emissions of harmful fumes or deposits on the roof surface resistant to rain.
- 4. After installation, special attention should be paid to damages of the covering and remove all filings, rivets, screws and other building waste. After the installation of the Product, all cut edges (including original cuts) should be properly protected.
- 5. Corrosion centres must be immediately protected with protective paint coating.
- 6. After 1 year, the roof should be inspected in order to evaluate the sheet metal wear and tear, repair possible damages, remove dirt and residues. It is also recommended to clean areas that are not cleaned naturally (by water drain-off). The frequency of cleaning and maintenance of the roof should depend on the rate at which it gets soiled, the type of deposits and the environment in which the roof is used. For cleaning and maintenance of sheet metal, only detergents and preservatives designed for the purpose should be used. The Customer shall document maintenance works and provide the proof of carrying out such works at each Blachotrapez request. It is recommended that maintenance be carried out by professional cleaning services.
- 7. Leaves, grass, soil and other objects must be removed from the surface of the Product.
- 8. Clean up dirty and contaminated areas, where the coating is not washed regularly by rain, e.g. under the protrusions.
- 9. Local damages, which could lead to faster wearing off of the coating, or corrosion of the substrate, should be systematically examined and repaired.
- 10. Due to the risk of damage to the paint coating, the installation of the Product should be done in such a way to limit walking on already installed sheets.
- 11. When moving around the roof, place the feet on the bottom of the wave so as not to cause deformation. Special attention must be paid to whether there are no chips on the shoe soles formed during cutting and processing of the sheet metal, or any other contamination. The chips formed during cutting the sheet metal and other contamination stuck to the sole of the shoe may damage the paint coating when walking on the sheet metal. It is recommended to wear footwear with soft soles.

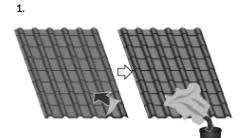


Fig. 6

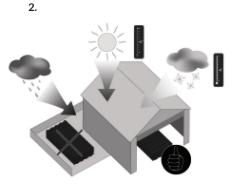
Not following the above-given instructions may be a reason for rejection of potential complaints. If in doubt, please contact us at the tel. no.: +48 509 004 357 or by e-mail: s.kolton@blachotrapez.eu

INSTRUCTION MANUAL ON TRANSPORT AND STORAGE OF SHEET METAL PLATES

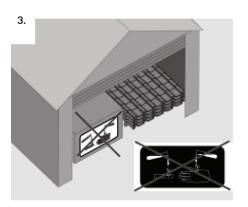
INSTRUCTION MANUAL ON TRANSPORT AND STORAGE OF SHEET METAL PLATES



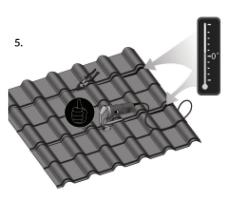
The protective film should be unconditionally removed.



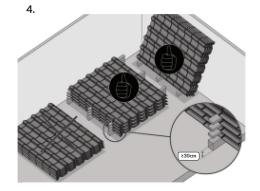
The material should be stored in dry and well-ventilated rooms. Protect it from sudden changes in temperature and humidity.



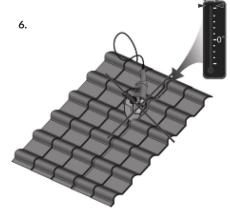
Do not store near aggressively reacting materials.




It is impermissible to use tools causing a thermal effect




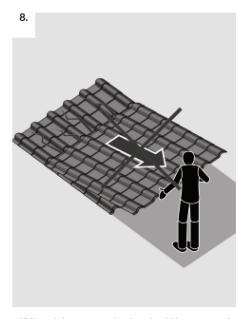
The material should be separated from the substrate. Each sheet should be separated with spacers or put up in a vertical position, e.g. against a wall.



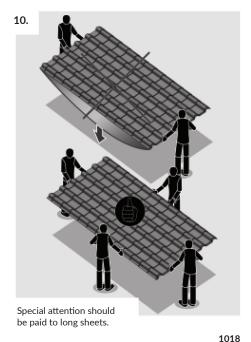


Sheets should be grabbed by the embossed areas, where their rigidity is the greatest.





Sliding of sheets on each other should be prevented during transport



1018